tyco.

Series TY-FRB – 2.8, 4.2, 5.6, and 8.0 K-Factor Upright, Pendent, and Recessed Pendent Sprinklers Quick Response, Standard Coverage

General Description

The TYCO Series TY-FRB 2.8, 4.2, 5.6, and 8.0 K-factor Upright, Pendent, and Recessed Pendent Sprinklers described in herein are quick response, standard coverage, decorative 3 mm glass bulb-type spray sprinklers. They are designed for use in light or ordinary hazard, commercial occupancies such as banks, hotels, and shopping malls.

The TY-FRB Recessed Pendent Sprinkler, where applicable, is intended for use in areas with a finished ceiling. This recessed pendent sprinkler uses one of the following Recessed Escutcheons:

- A two-piece Style 10 (1/2 in. NPT) or Style 40 (3/4 in. NPT) Recessed Escutcheon with 1/2 in. (12,7 mm) of recessed adjustment or up to 3/4 in. (19,1 mm) of total adjustment from the flush pendent position.
- A two-piece Style 20 (1/2 in. NPT) or Style 30 (3/4 in. NPT) Recessed Escutcheon with 1/4 in. (6,4 mm) of recessed adjustment or up to 1/2 in. (12,7 mm) of total adjustment from the flush pendent position.

The adjustment provided by the Recessed Escutcheon reduces the accuracy to which the fixed pipe drops to the sprinklers must be cut.

Corrosion-resistant coatings, where applicable, are utilized to extend the life of copper alloy sprinklers beyond what would be obtained when exposed

IMPORTANT

Refer to Technical Data Sheet TFP2300 for warnings pertaining to regulatory and health information.

Always refer to Technical Data Sheet TFP700 for the "INSTALLER WARNING" that provides cautions with respect to handling and installation of sprinkler systems and components. Improper handling and installation can permanently damage a sprinkler system or its components and cause the sprinkler to fail to operate in a fire situation or cause it to operate prematurely.

to corrosive atmospheres. Although corrosion-resistant coated sprinklers have passed the standard corrosion tests of the applicable approval agencies, the testing is not representative of all possible corrosive atmospheres. Consequently, it is recommended that the end user be consulted with respect to the suitability of these coatings for any given corrosive environment. The effects of ambient temperature, concentration of chemicals, and gas/ chemical velocity, should be considered, as a minimum, along with the corrosive nature of the chemical to which the sprinklers will be exposed.

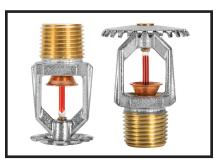
An intermediate level version of the Series TY-FRB Pendent Sprinklers is detailed in Technical Data Sheet TFP356. Sprinkler Guards are detailed in Technical Data Sheet TFP780.

NOTICE

The Series TY-FRB 2.8, 4.2, 5.6, and 8.0 K-factor Upright, Pendent, and Recessed Pendent Sprinklers described herein must be installed and maintained in compliance with this document and with the applicable standards of the National Fire Protection Association (NFPA), in addition to the standards of any authorities having jurisdiction. Failure to do so may impair the performance of these devices.

The owner is responsible for maintaining their fire protection system and devices in proper operating condition. The installing contractor or sprinkler manufacturer should be contacted with any questions.

NFPA 13 prohibits installation of 1/2 in. NPT sprinklers with K-factors greater than 5.6 in new construction. They are intended for retrofit in existing sprinkler systems only.





Sprinkler Identification Number (SIN)

TY1131 Upright 2.8K, 1/2 in. NPT
TY1231 Pendent 2.8K, 1/2 in. NPT
TY2131 Upright 4.2K, 1/2 in. NPT
TY2231 Pendent 4.2K, 1/2 in. NPT
TY3131 Upright 5.6K, 1/2 in. NPT
TY3231 Pendent 5.6K, 1/2 in. NPT
TY4131 Upright 8.0K, 3/4 in. NPT
TY4231 Pendent 8.0K, 3/4 in. NPT
TY4831 Upright 8.0K, 1/2 in. NPT
TY4931 Pendent 8.0K, 1/2 in. NPT

Technical Data

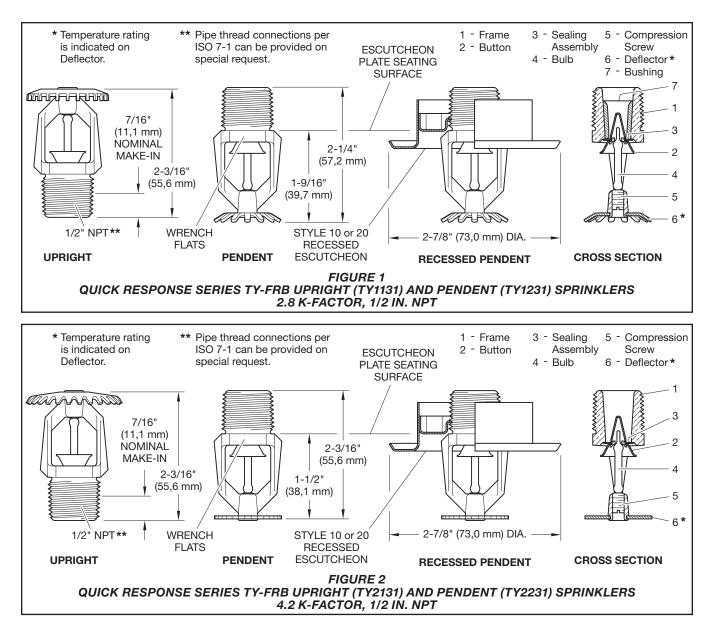
Approvals

UL and C-UL Listed FM, LPCB, and NYC Approved

Refer to Table A and B for complete approval information including corrosion-resistant status.

Maximum Working Pressure Refer to Table C

TFP171 Page 2 of 10



Discharge Coefficient

K=2.8 GPM/psi^½ (40,3 LPM/bar^½) K=4.2 GPM/psi^½ (60,5 LPM/bar^½) K=5.6 GPM/psi^½ (80,6 LPM/bar^½) K=8.0 GPM/psi^½ (115,2 LPM/bar^½)

Temperature Rating

Refer to Table A and B

Finishes

Sprinkler: Refer to Table D

Recessed Escutcheon: Signal or Pure White, Grey Aluminum, Jet Black, Chrome Plated, or Natural Brass

Physical Characteristics

Poly-Stainless

Physical Characteristics Frame Button L316 Stainless Steel* Bulb Glass Compression Screw L316 Stainless Steel* Deflector Copper/Bronze

DeflectorCopper/Bronze Sealing Assembly . Gold Plated Beryllium Nickel w/TEFLON *Type L316 stainless steel (UNS 31603) per ASTM

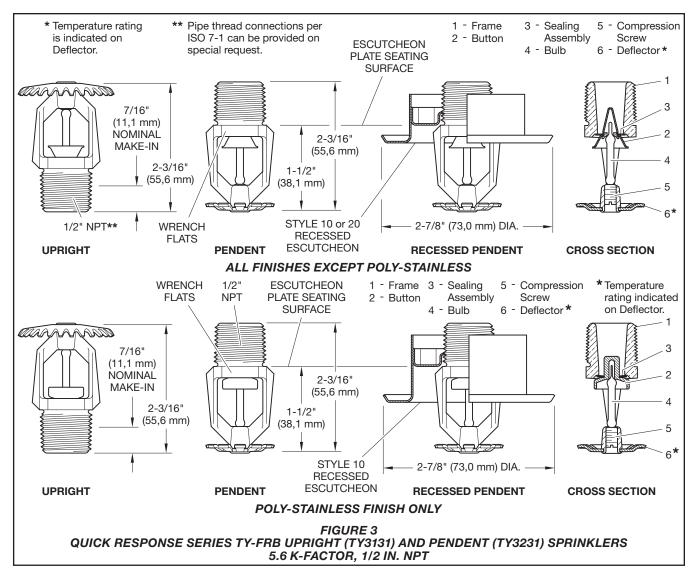
*Type L316 stainless steel (UNS 31603) per ASTM A479/479M or BS EN 1008 WN1.4404.

Operation

The glass bulb contains a fluid that expands when exposed to heat. When the rated temperature is reached, the fluid expands sufficiently to shatter the glass bulb, allowing the sprinkler to activate and water to flow.

Design Criteria

The TYCO Series TY-FRB 2.8, 4.2, 5.6, and 8.0 K-factor Upright, Pendent, and Recessed Pendent Sprinklers are intended for fire protection systems designed in accordance with the standard installation rules recognized by the applicable Listing or Approval agency, such as UL Listing based on the requirements of NFPA 13 and FM Approval based on the requirements of the FM Global Loss Prevention Data Sheets. Use only the style 10, 20, 30, or 40 Recessed Escutcheon, as applicable, for recessed pendent installations.



Installation

The TYCO Series TY-FRB 2.8, 4.2, 5.6, and 8.0 K-factor Upright, Pendent, and Recessed Pendent Sprinklers must be installed in accordance with this section.

General Instructions

Do not install any bulb type sprinkler if the bulb is cracked or there is a loss of liquid from the bulb. With the sprinkler held horizontally, a small air bubble should be present. The diameter of the air bubble is approximately 1/16 in. (1,6 mm) for the 135°F (57°C) and 3/32 in. (2,4 mm) for the 286°F (141°C) temperature ratings. A leak-tight 1/2 in. NPT sprinkler joint should be obtained by applying a minimum-to-maximum torgue of 7 to 14 lb-ft (9,5 to 19,0 N⋅m). A leak tight 3/4 in. NPT sprinkler joint should be obtained with a torque of 10 to 20 lb-ft (13,4 to 26,8 N·m). Higher levels of torque can distort the sprinkler inlet and cause leakage or impairment of the sprinkler. Do not attempt to compensate for insufficient adjustment in the escutcheon plate by under- or overtightening the sprinkler. Re-adjust the position of the sprinkler fitting to suit.

Series TY-FRB Upright and Pendent Sprinklers

The Series TY-FRB Upright and Pendent Sprinklers must be installed in accordance with the following instructions:

Step 1. Install pendent sprinklers in the pendent position. Install upright sprinklers in the upright position.

Step 2. With pipe thread sealant applied to the pipe threads, hand-tighten the sprinkler into the sprinkler fitting.

Step 3. Tighten the sprinkler into the sprinkler fitting using only the W-Type 6 Sprinkler Wrench (Ref. Figure 14). With reference to Figure 1 to Figure 5, apply the W-Type 6 Sprinkler Wrench to the sprinkler wrench flats.

Series TY-FRB Recessed Pendent Sprinklers

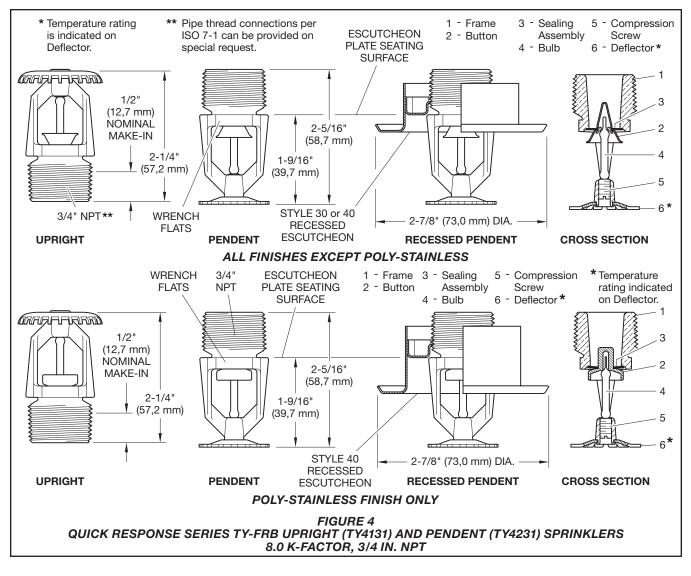
The Series TY-FRB Recessed Pendent Sprinklers must be installed in accordance with the following instructions:

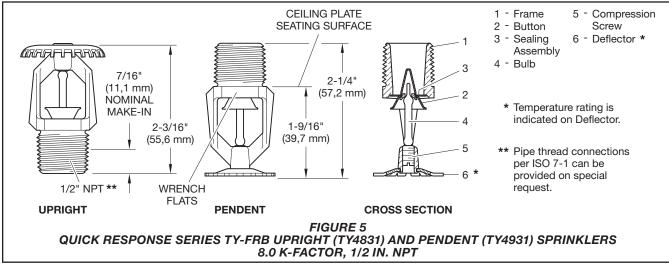
Step 1. After installing the Style 10, 20, 30, or 40 Mounting Plate, as applicable, over the sprinkler threads and with pipe-thread sealant applied to the pipe threads, hand-tighten the sprinkler into the sprinkler fitting.

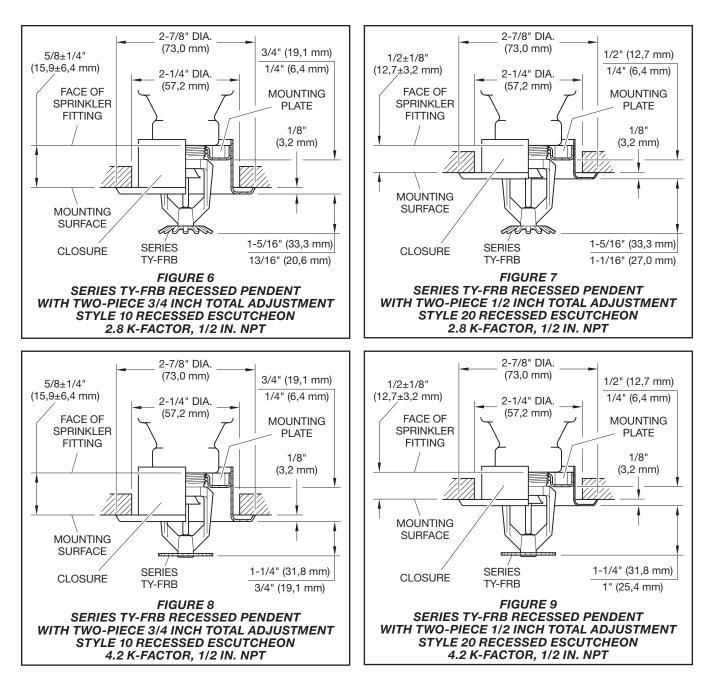
Step 2. Tighten the sprinkler into the sprinkler fitting using only the W-Type 7 Recessed Sprinkler Wrench (Ref. Figure 15). With reference to Figure 1 to 4, apply the W-Type 7 Recessed Sprinkler Wrench to the sprinkler wrench flats.

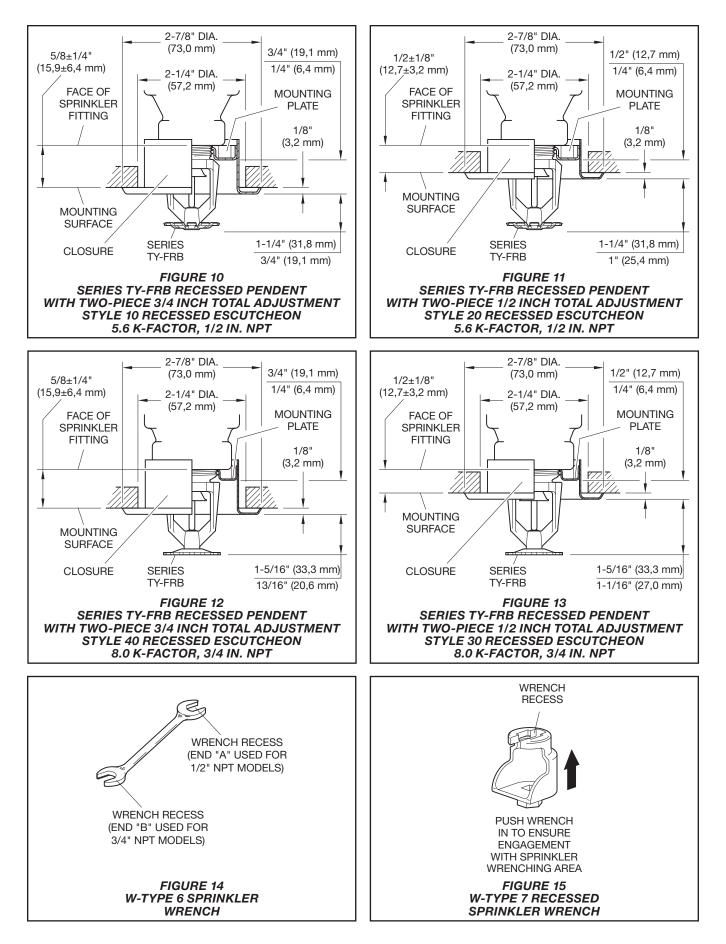
Step 3. After the ceiling is installed or the finish coat is applied, slide on the Style 10, 20, 30, or 40 Closure over the Series TY-FRB Recessed Pendent Sprinkler and push the Closure over the Mounting Plate until its flange comes in contact with the ceiling.

TFP171 Page 4 of 10









			Sprinkler Finish ⁵					
K- Factor	Туре	Temperature	Bulb Liquid Color	Natural Brass	Chrome Plated	Polyester		
		135°F (57°C)	Orange					
	Pendent (TY1231) and	155°F (68°C)	Red	1, 2, 3, 4				
		175°F (79°C)	Yellow					
	Upright (TY1131)	200°F (93°C)	Green					
		286°F (141°C)	Blue					
	- ·	135°F (57°C)	Orange					
2.8 1/2 in. NPT	Recessed Pendent	155°F (68°C)	Red					
	(TY1231)ª Figure 6	175°F (79°C)	Yellow	7				
		200°F (93°C)	Green		1, 2, 4			
	Recessed Pendent (TY1231) ^b Figure 7	135°F (57°C)	Orange		1, 2, 4			
		155°F (68°C)	Red					
		175°F (79°C)	Yellow					
		200°F (93°C)	Green					
		135°F (57°C)	Orange					
	Pendent (TY2231) and Upright (TY2131)	155°F (68°C)	Red					
		175°F (79°C)	Yellow					
		200°F (93°C)	Green					
		286°F (141°C)	Blue					
	Recessed T Pendent (TY2231) ^a Figure 8	135°F (57°C)	Orange					
4.2 1/2 in. NPT		155°F (68°C)	Red	1, 2				
		175°F (79°C)	Yellow					
		200°F (93°C)	Green					
	Baaraad	135°F (57°C)	Orange					
	Recessed Pendent 155°F (6		Red					
	(TY2231) ^b Figure 9	175°F (79°C)	Yellow					
		200°F (93°C)	Green					

NOTES

NOTES
a. Installed with Style 10 (1/2 in. NPT) or Style 40 (3/4 in. NPT) 3/4 in. Total Adjustment Recessed Escutcheon, as applicable.
b. Installed with Style 20 (1/2 in. NPT) or Style 30 (3/4 in. NPT) 1/2 in. Total Adjustment Recessed Escutcheon, as applicable.
c. Frame and Deflector only.
1. Listed by Underwriters Laboratories, Inc., (UL) as Quick Response Sprinklers.
2. Listed by Underwriters Laboratories, Inc., for use in Canada (C-UL) as Quick Response Sprinklers.
3. Approved by Factory Mutual Research Corporation (FM) as Quick Response Sprinklers.
4. Approved by the City of New York under MEA 354-01-E.
5. Where Polyester Coated Sprinklers are noted to be UL and C-UL Listed, the sprinklers are UL and C-UL Listed as corrosion-resistant sprinklers.

TABLE A LABORATORY LISTINGS AND APPROVALS FOR 2.8 AND 4.2 K-FACTOR SPRINKLERS

			Sprinkler Finish ⁸							
K- Factor	Туре	Temperature	Bulb Liquid Color	Natural Brass	Chrome Plated	Polyesterc	Poly-Stainless ^c	Lead Coated		
	Pendent (TY3231) and	135°F (57°C)	Orange							
		155°F (68°C)	Red							
		175°F (79°C)	Yellow	1, 2, 3, 4, 5, 6, 7			1, 2	1, 2, 3, 5		
	Upright (TY3131)	200°F (93°C)	Green							
	(113131)	286°F (141°C)	Blue							
		135°F (57°C)	Orange							
5.6	Recessed	155°F (68°C)	Red							
1/2 in.	Pendent (TY3231) ^a	175°F (79°C)	Yellow		1, 2, 4, 5		1, 2	N/A ^d		
NPT	Figure 10	200°F (93°C)	Green							
	3	286°F (141°C)	Blue							
		135°F (57°C)	Orange							
	Recessed	155°F (68°C)	Red	low 1, 2, 3, 4, 5		N/A				
	Pendent (TY3231) ^b Figure 11	175°F (79°C)	Yellow				N/A			
		200°F (93°C)	Green			1				
	_	286°F (141°C)	Blue							
		135°F (57°C)	Orange							
	Pendent (TY4231)	155°F (68°C)	Red							
	` and ´	175°F (79°C)	Yellow		1, 2, 3, 4, 5, 6, 7		1, 2	1, 2, 5		
	Upright (TY4131)	200°F (93°C)	Green							
	(114131)	286°F (141°C)	Blue	1						
		135°F (57°C)	Orange							
8.0	Recessed	155°F (68°C)	Red							
3/4 in.	Pendent (TY4231) ^a	175°F (79°C)	Yellow		1, 2, 5		1, 2	N/A		
NPT	Figure 12	200°F (93°C)	Green							
		286°F (141°C)	Blue							
		135°F (57°C)	Orange							
	Recessed Pendent (TY4231) ^b	155°F (68°C)	Red	1, 2, 3, 5			N/A			
		175°F (79°C)	Yellow			N/A				
	Figure 13	200°F (93°C)	Green							
	-	286°F (141°C)	Blue							
	D	135°F (57°C)	Orange							
8.0	Pendent (TY4931)	155°F (68°C)	Red							
1/2 in.	` and ´	175°F (79°C)	Yellow		1, 2, 4, 5, 6		N/A	1, 2, 5		
NPT	Upright (TY4831)	200°F (93°C)	Green							
	(117001)	286°F (141°C)	Blue							

NOTES

NOTES
a. Installed with Style 10 (1/2 in. NPT) or Style 40 (3/4 in. NPT) 3/4 in. Total Adjustment Recessed Escutcheon, as applicable.
b. Installed with Style 20 (1/2 in. NPT) or Style 30 (3/4 in. NPT) 1/2 in. Total Adjustment Recessed Escutcheon, as applicable.
c. Frame and Deflector only.
d. Not Available (N/A)
1. Listed by Underwriters Laboratories, Inc., (UL) as Quick Response Sprinklers.
2. Listed by Underwriters Laboratories, Inc., for use in Canada (C-UL) as Quick Response Sprinklers.
3. Approved by Eactory Muthual Research Comporting (EM) as Quick Response Sprinklers.

 Approved by Factory Mutual Research Corporation (FM) as Quick Response Sprinklers.
 Approved by the Loss Prevention Certification Board (LPCB Ref. No. 007k/04) as Quick Response Sprinklers. However, LPCB does not rate the thermal sensitivity of recessed sprinklers.

Approved by the City of New York under MEA 354-01-E.
 VdS Approved (For details, contact Johnson Controls, Enschede, Netherlands, Tel. 31-53-428-4444/Fax 31-53-428-3377.)

Approved by the Loss Prevention Certification Board (LPCB Ref. No. 094a/06) as Quick Response Sprinklers.
 Where Polyester Coated and Lead-Coated Sprinklers are noted to be UL and C-UL Listed, the sprinklers are UL and C-UL Listed as Corrosion-Resistant Sprinklers. Where Lead-Coated Sprinklers are noted to be FM Approved, the sprinklers are FM Approved as a Corrosion-Resistant Sprinklers.

TABLE B LABORATORY LISTINGS AND APPROVALS FOR 5.6 AND 8.0 K-FACTOR SPRINKLERS

		Sprinkler Finish				
K- Factor	Туре	Natural Brass	Chrome Plated	Polyester	Lead Coated	
2.8 1/2 in. NPT	Pendent (TY1231) and Upright (TY1131)		N/A²			
	Recessed Pendent (TY1231)					
4.2 1/2 in. NPT	Pendent (TY2231) and Upright (TY2131)	175 psi (12,1 bar)				
	Recessed Pendent (TY2231)		N/A			
5.6 1/2 in. NPT	Pendent (TY3231) and Upright (TY3131)	250 psi (17,2 bar) or 175 psi (12,1 bar) ¹				
	Recessed Pendent (TY3231)					
8.0 3/4 in. NPT	Pendent (TY4231) and Upright (TY4131)		175	175 psi (12,1 bar)		
	Recessed Pendent(TY4231)		175 psi (12,1 bar)		N/A	
8.0 1/2 in. NPT	Pendent (TY4931) and Upright (TY4831)	175 psi (12,1 bar)		175 psi (12,1 bar)		

NOTES

1. The maximum working pressure of 250 psi (17,2 bar) only applies to the Listing by Underwriters Laboratories Inc. (UL); the Listing by Underwriters Laboratories, Inc. for use in Canada (C-UL); and, the Approval by the City of New York.

Not applicable (N/A).

TABLE C MAXIMUM WORKING PRESSURE

Care and Maintenance

The TYCO Series TY-FRB 2.8, 4.2, 5.6, and 8.0 K-factor Upright, Pendent, and Recessed Pendent Sprinklers must be maintained and serviced in accordance with this section. Before closing a fire protection system main control valve for maintenance work on the fire protection system that it controls, obtain permission to shut down the affected fire protection systems from the proper authorities and notify all personnel who may be affected by this action.

Absence of the outer piece of an escutcheon, which is used to cover a clearance hole, can delay sprinkler operation in a fire situation.

Sprinklers which are found to be leaking or exhibiting visible signs of corrosion must be replaced.

Automatic sprinklers must never be painted, plated, coated, or otherwise altered after leaving the factory. Modified sprinklers must be replaced. Sprinklers that have been exposed to corrosive products of combustion, but have not operated, should be replaced if they cannot be completely cleaned by wiping the sprinkler with a cloth or by brushing it with a soft bristle brush.

Care must be taken to avoid damage to the sprinklers before, during, and after installation. Sprinklers damaged by dropping, striking, wrench twist/ slippage, or the like, must be replaced. Also, replace any sprinkler that has a cracked bulb or that has lost liquid from its bulb. (Ref. Installation Section).

The owner is responsible for the inspection, testing, and maintenance of their fire protection system and devices in compliance with this document, as well as with the applicable standards of the National Fire Protection Association (e.g., NFPA 25), in addition to the standards of any other authorities having jurisdiction. Contact the installing contractor or sprinkler manufacturer regarding any questions.

Automatic sprinkler systems are recommended to be inspected, tested, and maintained by a qualified Inspection Service in accordance with local requirements and/or national codes.

Care must be exercised to avoid damage to the sprinklers before, during, and after installation. Sprinklers damaged by dropping, striking, wrench twist/slippage, or the like, must be replaced. Also, replace any sprinkler that has a cracked bulb or that has lost liquid from its bulb. (Ref. Installation Section).

Initial and frequent visual inspections of random samples are recommended for corrosion-resistant sprinklers to verify the integrity of the corrosion-resistant material of construction. Thereafter, annual inspections per NFPA 25 should suffice.Inspections of corrosion-resistant sprinklers are recommended at close range, instead of from the floor level per NFPA. Inspection at close range can better determine the exact sprinkler condition and the long-term integrity of the corrosion-resistant material, which can be affected by the corrosive conditions present.

	P/N 57 – >	XX – X	- XXX	<			
		SIN		SPRINKLER FINISH			TEMPERATURE RATINGS
330	2.8K UPRIGHT (1/2 in. NPT)	TY1131		NATURAL BRASS		135	135°F (57°C)
331	2.8K PENDENT (1/2 in. NPT)	TY1231		POLY-STAINLESS GREY		155	155°F (68°C)
340	4.2K UPRIGHT (1/2 in. NPT)	TY2131	2	ALUMINUM (RAL9007) ¹ POLYESTER		175	175°F (79°C)
341	4.2K PENDENT (1/2 in. NPT)	TY2231	3	PURE WHITE POLYESTER (RAL9010) ²		200	200°F (93°C)
370	5.6K UPRIGHT (1/2 in. NPT)	TY3131	4	SIGNAL WHITE POLYESTER (RAL9003)		286	286°F (141°C)
371	5.6K PENDENT (1/2 in. NPT)	TY3231	5	JET BLACK POLYESTER (RAL9005) ³	l		
390	8.0K UPRIGHT (3/4 in. NPT)	TY4131	7	LEAD COATED			
391	8.0K PENDENT (3/4 in. NPT)	TY4231	9	CHROME PLATED			
360	8.0K UPRIGHT (1/2 in. NPT)	TY4831	NOTE 1. Av	:S ailable only on TY3131, TY3231, TY413	31. and T	Y4231	
361	8.0K PENDENT (1/2 in. NPT)	TY4931	2. Ea 3. Av	stern Hemisphere sales only. ailable in only 2.8K, 4.2K, and 8.0K, 15 manufacture.			°F (93°C); requires longer lead

TABLE D SERIES TY-FRB PENDENT AND UPRIGHT SPRINKLERS PART NUMBER SELECTION

Limited Warranty

For warranty terms and conditions, visit www.tyco-fire.com.

Ordering Procedure

Contact your local distributor for availability. When placing an order, indicate the full product name and Part Number (P/N).

Sprinkler Assemblies with NPT Thread Connections

Specify: Series TY-FRB (Specify SIN), (specify K-factor), (specify Pendent or Upright) Sprinkler (specify) temperature rating, (specify) finish or coating, P/N (specify from Table D)

Recessed Escutcheon

Specify: Style (10, 20, 30, or 40) Recessed Escutcheon with (specify*) finish, P/N (specify*)

* Refer to Technical Data Sheet TFP770

Sprinkler Wrench

Specify: W-Type 6 Sprinkler Wrench, P/N 56-000-6-387

Specify: W-Type 7 Sprinkler Wrench, P/N 56-850-4-001

1400 Pennbrook Parkway, Lansdale, PA 19446 | Telephone +1-215-362-0700



© 2018 Johnson Controls. All rights reserved. All specifications and other information shown were current as of document revision date and are subject to change without notice.